

ICANN Five-Year Operating Plan

FY2016-FY2020 (First Annual Update)
Draft for Public Comment - March 2016

Introduction

ICANN developed a multi-year planning framework based on extensive input from the ICANN Community during the development of the Strategic Plan. The framework includes the following three elements:

- I. Five-Year Strategic Plan FY16-FY20 (1) To be updated every five years. It includes a vision and mission, strategic objectives, goals, Key Success Factors, and strategic risks. ICANN's Board adopted the current Strategic Plan on 16 October 2014.
- II. Five-Year Operating Plan FY16-FY20 To be updated each year. It includes:
 - a five-year planning calendar
 - strategic goals with corresponding Key Performance Indicators
 - dependencies
 - five-year phasing
 - a list of portfolios, and
 - a five-year financial model
- III. Annual Operating Plan & Budget Developed from the ICANN Five-Year Operating Plan and annual community input. It includes portfolios of activities that support the achievement of the goals and objectives with corresponding Key Performance Indicators, dependencies, budgets, and projects.

This is the first annual update to the Five-Year Operating Plan, which was adopted by the Board on 28 April 2015.

ICANN acknowledges that stakeholder bandwidth and support remains a key dependency to meeting the goals outlined in ICANN's portfolio of work.

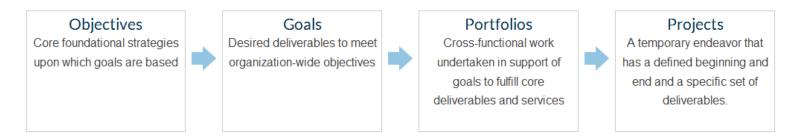
Note (1): ICANN's financial/fiscal year runs from 1 July to 30 June of the following year. It is described as "FY" followed by the last 2 digits of the calendar year during which the fiscal year closes.

Table of contents

ntroductionntroduction	2
Table of contents	3
Reference & Notes	4
Planning – Community Roles and Responsibilities	5
Operating Plan – Strategic Goal Level	
Five-Year Financial Model	50

Reference & Notes

- 1. The ICANN Community encompasses ICANN's stakeholders—including its Supporting Organizations, Advisory Committees, and Nominating Committee—the Board of Directors, and staff. So, ICANN's multistakeholder model defines its community.
- 2. ICANN Portfolio Management System. Below is a high-level composite of ICANN's work structure.



- 3. Definition of terms can be found in the ICANN online glossary.
- 4. Key Performance Indicators (KPIs) may vary over time as they are refined. Typically KPIs start with one of the following:

\$ = Value of

= Number of

% = Percentage of

- 5. Portfolios throughout the Five-Year Operating Plan may contain projects that contribute to other Portfolio(s) within the same Goal or another Goals.
- 6. Relative resource prioritization is a key dependency that applies to all goals.
- 7. Goal-level risks are described in the Five-Year <u>Strategic Plan</u>. ICANN staff systematically reviews and manages risks on an ongoing basis.

Planning – Community Roles and Responsibilities

The planning process is part of the bottom-up multistakeholder process and requires the collaborative effort of the whole ICANN Community. This includes its Supporting Organizations, Advisory Committees, and Nominating Committee as well as its Board and staff.

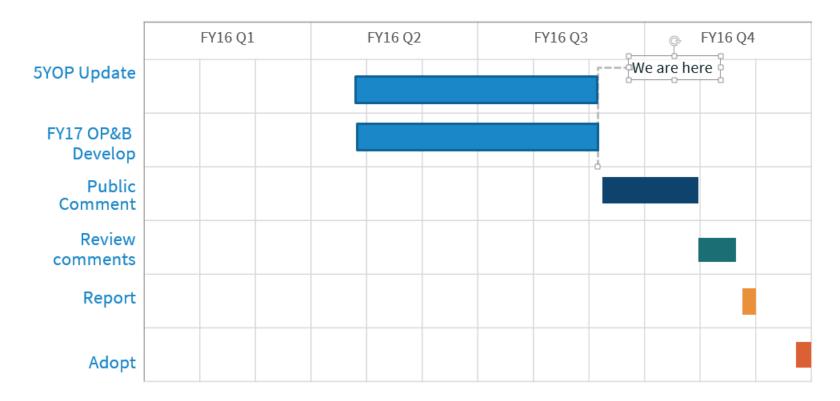
This calendar depicts the involvement of the ICANN Community and the timeline of the planning process.

PLANNING CALENDAR							
STRATEGIC PLAN (1)							
Consult							
Develop	0						
Consult							0
Approve		0					0
5-YR OPERATING PLAN (2)							_
Develop		0					<u> </u>
Consult							
Update		0	0	0	0		
Approve		0	0	0	0	0	0
1-YR OPERATING PLAN &	BUDGET (3)						
Consult		•••					
Develop 1-Yr Operating		0	0	0			
Plan & Budget					•		•
Consult		•0		•••			
Approve		O	0	0	0	0	(
	FY '14	FY '15	FY '16	FY '17	FY '18	FY '19	FY '20
		Stakeholder	Board	Staff			
			0				

 $\label{eq:continuous} \textbf{[1] The next Strategic Planning effort for FY21-FY25 will start in FY19.}$

- [2] The Five-Year Operating Plan is updated each year to reflect actual performance and recent events. Changes are made for the remaining years in the planning cycle. The current Five-Year Operating Plan calendar is available on page 11.
- [3] The Five-Year Strategic Plan for FY16–FY20 is linked to the Five-Year Operating Plan, which informs the Fiscal-Year Operating Plan & Budget.

The charts below describe how everyone would (or could) be involved in the planning process and include frequency of activities, supporting elements and roles and responsibilities.



STRATEGIC PLAN PROCESS

			Com	munity Roles and Respo	nsibilities
Strategic Plan [1]	Frequency	Supporting Elements [2]	Staff	Board	Stakeholders
1. Consult	Every 5 years [3]	 Strategic Plan Kick-off Accomplishments from last planning cycle Environmental analysis, including SWOT [4] 		Consult on key challenges and opportunities and areas of strategic importance	Consult on key challenges and opportunities and areas of strategic importance
2. Develop	Every 5 years	Draft Strategic Plan: Accomplishments from last planning cycle Environmental analysis Vision, Mission Areas of strategic importance	Develop		
3. Consult	Every 5 years	Public comment and other engagements		Consult	Consult
4. Approve	Every 5 years	 Final Strategic Plan same as above, plus: Strategic Goals Key Success Factors (outcomes) Strategic Risks 	Update based on consultations and long-term planning work	Approve	

^[1] Five-Year Strategic Plan for FY16–FY20 is linked to the Five-Year Operating Plan, which informs the Fiscal-Year Operating Plan & Budget. The next Strategic Planning effort for FY21 – FY25 will start in FY19.

^[2] All documents are posted and publically available.

^[3] The next planning cycle will start in FY19 to allow sufficient time for key planning steps.

^[4] Environmental analysis is an important aspect of strategic planning. It includes assessment of strengths and weaknesses (internally focused) and opportunities and threats (externally focused).

FIVE-YEAR OPERATING PLAN PROCESS

			Community Rol	es and Resp	onsibilities
Five-Year Operating Plan [5]	Frequency	Supporting Elements [2]	Staff	Board	Stakeholders
1. Develop	Every 5 years	 Planning Calendar Five-Year Financial Model Draft Summary of Five-Year Operating Plan Strategic goals with corresponding Key Performance Indicators, dependencies, five-year phasing, and list of portfolios 	Develop		
2. Consult	Every 5 years	Public comment and other engagements		Consult	Consult
3. Update	Each year	 Annual Reporting Performance as compared to plan for prior Fiscal Year, starting with FY16 Explanation of variances Required changes to Five-Year Operating Plan[6] if warranted 	Update based on consultations		
4. Approve	Each year	Final Summary Five-Year Operating Plan		Approve	


[5] The Five-Year Strategic Plan for FY16–FY20 is linked to the Five-Year Operating Plan, which informs the Fiscal Year Operating Plan and Budget. The Five-Year Operating Plan is updated each year to reflect actual performance and recent events. Changes are made for the remaining years in the planning cycle.
[6] The Five-Year Operating Plan will be updated, when appropriate, for the rest of the cycle. No changes to the Five-Year Strategic Plan for FY16 – FY20 are anticipated. They would be made if a critically significant event or development is observed.

FISCAL-YEAR OPERATING PLAN & BUDGET PROCESS

			Community Roles and Responsibilities		
Fiscal-Year Operating Plan & Budget [7]	Frequency	Supporting Elements [2]	Staff	Board	Stakeholders
1. Consult	Each year	 Draft Revenue Model Draft list of Initiatives and Engagements 		Consult	Consult
2. Develop	Each year	Draft Fiscal-Year Operating PlanDraft Fiscal-Year Budget	Develop/update based on Five-Year Operating Plan, consultations and recent history of events		
3. Consult	Each year	Public comment and other engagements		Consult	Consult
4. Approve	Each year	Final Fiscal-Year Operating Plan & Budget	Update based on consultations	Approve	

[7] Strategic Plan for FY16–FY20 is linked to the Five-Year Operating Plan, which informs the Fiscal-Year Operating Plan & Budget.

ICANN FIVE-YEAR OPERATING PLAN CURRENT CALENDAR



Operating Plan – Strategic Goal Level

Summary of Changes

This is the first update to ICANN's Five-Year Operating Plan & Financial Model. ICANN updates this document each year to take account of what has been achieved and review and refine the planned future work based on what has already been delivered and the changing environment.

The table below provides a high-level overview of changes from the initial Five-Year Operating Plan & Budget. This table describes changes to portfolios, KPIs, dependencies, and year-by-year phasing of work.

In each goal section, a status update box has been added to note the work completed and planned to be accomplished during FY16..

Stakeholder Journey

This was introduced to get more volunteer stakeholders more actively engaged in ICANN policy making and develop a diverse pipeline of volunteer talent

It is reflected in:

- The wording for the phasing and
- Introduction of the ICANN.ORG development dependency in 1.2

IANA Stewardship Transition

This is reflected in:

- A new implementation portfolio for GDD in 2.1
- New dependencies for GSE in 1.1 and 1.3 and GE in 4.1
- · A new KPI for MSSI in 5.2 and
- New phasing in 1.3, 4.1.

WHOIS

This work is addressed in three ways:

- A research portfolio for OCTO in 2.2
- An implementation portfolio for GDD in 2.3 and
- An AoC Review in the phasing for MSSI in 5.2

Goal Number	Change Type	Change Summary	
Number			
All	Dependency removed -	Moved to Reference & Notes and made implicit for all ICANN work	
	resource prioritization		
1.1	KPI reworded	Based on work to refine and improve the quality of the measurement	

1.1	Dependency updated	IANA Stewardship Transition added as an activity that could change focus			
1.2	KPI reworded	Based on work to refine and improve the quality of the measurement			
1.2	New dependency	ICANN.ORG development added as a dependency			
1.2	Phasing – new phrasing	Introduction of "Stakeholder Journey" in FY17-FY20 activities based on FY16 work with the community			
1.3	Portfolio moved from here	Structural Organizational Reviews portfolio moved to 5.2 as there are strong similarities with the AoC Reviews work			
1.3	New dependency	Impact of the IANA Stewardship Transition on the Multistakeholder Model			
1.3	Phasing – new items	FY17 work now includes work related to the IANA Stewardship Transition and subsequent years include work related to implementing the outcomes of Organizational Reviews			
1.3	Phasing – items deleted	Reviews work removed as it is transferred to 5.2			
1.3	Phasing – new activity	IANA Stewardship Transition implementation added as an FY17 activity			
2.1	Portfolio closed	Root Zone Update System Enhancement portfolio removed as the work is now complete			
2.1	Portfolio moved from here	Root Server System Evolution & Security, Stability, and Resiliency of Internet Identifiers moved to 2.2			
2.1	New portfolios	Portfolios for GDD Operations and Product Management moved from 2.3 and new portfolios for Global Customer Support and IANA Functions Stewardship Transition Implementation			
2.1	Phasing - changes	Reports on work originally planned for 4.4 and moved during FY16			
2.1	Phasing - changes	FY17 work restructured to take account of portfolio changes			
2.2	Portfolios moved to here	Root Server System Evolution & Security, Stability, and Resiliency of Internet Identifiers moved from 2.1			
2.2	Portfolio removed	Root Server System Evolution portfolio removed from FY17			
2.2	KPI reworded	KPI text refined to focus on ICANN's contribution to the health of identifiers			
2.2	Dependency removed	Budget related dependency is now moved to Reference & Notes, bullet #6			
2.2	Phasing - changes	FY17-20 updated to refer to multiple roadmaps instead of just one			
2.3	Portfolio removed	Public Safety Registrations portfolio removed as the work is now being performed in the community			
2.3	Portfolios moved	Contractual Compliance portfolios moved to 4.4 so there is separation from GDD			
2.3	Portfolio renamed	Registrant Interest Representation portfolio renamed as GDD Registrant Engagement & Support			
2.3	New portfolios	New portfolios for WHOIS Coordination & Implementation, Domain Name Services, Next gTLD Round Planning, Universal Acceptance, Registry Services, and Registrar Services			
2.3	KPIs restructured	Technical Reputation Index renamed Domain Name Marketplace Health Index and Service Level Targets KPI now solely in 2.1			
2.3	Phasing - changes	FY17-FY20 work restructured to take account of portfolio changes			

2.3	Phasing - changes	FY17 work related to WHOIS and RDAP added			
3.1	Portfolio renamed	Business Excellence and Business Intelligence renamed to Organizational Excellence and			
		Intelligence			
3.1	Dependency removed	Budget related dependency is now moved to Reference & Notes, bullet #6			
3.1	Phasing	FY17 work updated to include implementation of improvements			
3.1	Phasing	FY19-20 updated to refer to the next strategic planning cycle			
3.2	Portfolios restructured	New Cybersecurity portfolio. Infrastructure and Maintenance portfolios merged. Root Systems			
		Operations portfolio removed.			
3.2	Dependency removed	Budget related dependency is now moved to Reference & Notes, bullet #6			
3.2	Phasing – changes	IANA functions measurements work updated to reflect anticipated Post-Transition IANA			
3.3	Portfolio removed	Business Excellence portfolio removed as this work is now entirely within 3.1			
3.3	Dependency removed	Budget related dependency is now moved to Reference & Notes, bullet #6			
3.3	Phasing - changes	Business Excellence related portfolio removed as it now sits in 3.1			
4.1	Portfolio removed	Build Stronger Partnerships with Internet Organizations and Initiatives portfolio removed as			
		project work was moved to other portfolios			
4.1	KPI changes	Updated KPI on touch points. KPI on agreements restructured to look at trend data.			
4.1	Dependencies removed	Dependencies related to past events removed			
4.1	Phasing changes	FY17 work descriptions updated to focus on activities rather than measurements			
4.2	Dependencies removed	Dependencies related to past events removed			
4.2	Phasing changes	FY17-FY20 work reworded to refer to "trust agreements" and focus on activities rather than			
		measurements			
4.3	KPI reworded	KPI now refers to participation in the ecosystem			
4.3	Dependencies removed	Dependencies related to past events and agreement language, which has been completed,			
		removed			
4.3	Dependency reworded	Change in the word order for the MoU language dependency			
4.3	Phasing changes	FY17 work restructured, wording changes and FY18 "best practices" work removed			
4.4	Portfolios restructured	Work previously in 2.3 now in 4.4 with portfolios renamed and restructured			
4.4	Dependency reworded	External dependency explicitly acknowledges "ability to reach consensus, changing laws and			
		regulations"			
4.4	Phasing changes	Two FY16 work items were moved to 5.2 mid-year, #2 went to 5.2 and #3 went to 2.1			
4.4	Phasing changes	FY17 now refers to "accuracy rates" in measurement to quantify trust, benchmarking and			
		reporting work, implicitly absorbing the long range progress work.			
5.1	KPI reworded	Small changes to KPI wording			
5.1	Dependency updated	Small change to wording: "public interest" expanded to "public interest understandings"			

5.2	Portfolios restructured	Organizational Reviews portfolio moved from 1.3 and all AoC Reviews merged to a single portfolio	
5.2	New portfolio	Portfolio for Evolution of Organizational Governance Mechanisms in support of the	
		Multistakeholder Model	
5.2	New KPI	New KPI on fulfilling commitments through Reviews	
5.2	New KPI	New KPI on IANA Stewardship Transition	
5.2	Phasing - changes	Reports on work originally planned for 4.4 and moved mid-year	
5.2	Phasing - changes	FY17-FY20 work restructured to take account of portfolio changes	
5.3	Portfolios restructured	Portfolios restructured based on work areas instead of outcomes	
5.3	KPI reworded	KPI wording improved	
5.3	Dependency removed	Budget related dependency is now moved to Reference & Notes, bullet #6	
5.3	Phasing changes	Minor changes to wording for FY17 work	

Strategic Objective 1 - Evolve and further globalize ICANN

Strategic Goal 1.1 Further Globalize and regionalize ICANN functions

PORTFOLIOS

- 1. Raising Stakeholder Awareness of ICANN Worldwide
- 2. Engagement Planning
- 3. Language Services

KEY PERFORMANCE INDICATORS (METRICS)

- Meeting Services Scorecard, engagement with community in major languages and scripts
- % of ICANN organizational functions globalized and available by region
- Stakeholder Engagement scorecard (previously an index) now belongs in Strategic Goal 1.2 beginning with FY17

DEPENDENCIES

1. Communications needs may increase or Global Stakeholder Engagement (GSE) focus may shift depending on status of the IANA Stewardship Transition. It also might shift if there is another round of new gTLDs during the Five-Year Operating Plan.

FY16	Pla	anned	Int	ended Status at the end of FY16
	1.	Integrate global and regional communications strategies.	1.	Regional newsletters streamlined and uniform across regions. We are also capturing foreign language social media statistics across
	2.	Comprehensive regional engagement		the regions in one place.
		plans and strategies covering most	2.	Communications strategies for the regions now in place
		ICANN regions.	3.	Community-driven Engagement Strategies in place for five regions
	3.	Further distribute ICANN functions at		and all regions/functional areas have yearly work plans. We have
		Hub Offices.		started tracking with regional scorecards.

		4. Several departments have added staff and distributed resources to hub and engagement offices (for example – Global Customer Service Center in Istanbul hub)			
FY17	1.	Sustain implementation of communications strategies			
	2.	Wide awareness raising and educational effort if supporting ICANN with another new gTLD round			
	3.	Examine how hubs and engagement offices are supporting ICANN globalization			
FY18	1.	Reevaluate communications strategies and review social media approach and tools			
	2.	Conduct mapping of community to regional engagement; implement recommendations resulting from examination			
		of ICANN Hub Office and engagement site support of ICANN globalization			
FY19	1.	Implement integrated global and regional communications strategies in support of ICANN strategies			
	2.	Implement improvements for GSE based on community mapping in FY18			
FY20	1.	Conduct holistic evaluation of ongoing integrated global and regional communications strategies			
	2.	Survey community on GSE engagement and support of community engagement at high level			
	3.	Implement improvements on review of GSE web, customer relationship management tools from 2019			

Strategic Objective 1 – Evolve and further globalize ICANN

Strategic Goal 1.2 Bring ICANN to the world by creating a balanced and proactive approach to regional engagement with stakeholders

PORTFOLIOS

- 1. Engage Stakeholders Regionally
- 2. Broadcast and Engage with Global Stakeholders

KEY PERFORMANCE INDICATORS (METRICS)

- Global/regional engagement scorecard (this metric includes the regional Engagement Strategies and Fiscal Year work plans for each of the regions and each regional scorecard is balanced against the ICANN objectives)
- Digital services metrics (to be phased in during FY17)

DEPENDENCIES

- 1. Retaining expertise to support ICANN's efforts across the hubs and regions in multiple languages for a diverse range of stakeholders
- 2. Digital services metrics depend on the ongoing development of ICANN.ORG

FY16	Planned	Intended Status at the end of FY16					
	 Implement Global Stakeholder Engagement (GSE) web tools for supporting Stakeholder Engagement activities at regional and local level. Examine effectiveness of regional strategies launched in FY13-FY14. 	 Internal collaboration tool adopted and used by all GSE regional/functional teams to support Stakeholder Engagement. Several community-driven regional Engagement Strategies were updated (Africa, LAC and Middle East) 					
FY17	1. Examine # of community participants in ICANN programs	f community participants in ICANN programs to enable measurement of the Stakeholder Journey					
		first cycle regional Engagement Strategies and regional plan					

FY18	1.	Conduct mapping of Stakeholder Journey to regional engagement
	2.	Enhance online ICANN meeting hubs to contribute to and increase engagement during meetings
	3.	Review effectiveness of ICANN web tools for supporting globalization and regionalization for community
FY19	1.	Implement improvements for GSE based on Stakeholder Journey mapping in FY18
	2.	Increase participation of active participants across technical community, civil society, governments and business
		stakeholders
FY20	1.	ICANN participants cover all regions
	2.	Achieve participation from all sectors of community and support improvement of Stakeholder Journey in
		contributions to ICANN.
	3.	Survey community on engagement with, and support of, community at high level
	4.	Implement improvements on review of GSE web, customer relationship management tools from FY19

Strategic Objective 1 – Evolve and further globalize ICANN

Strategic Goal 1.3 Evolve policy development and governance processes, structures and meetings to be more accountable, inclusive, efficient, effective and responsive

PORTFOLIOS

- 1. Support Policy Development, Policy Related and Advisory Activities
- 2. Reinforce Stakeholder Effectiveness, Collaboration and Communication Capabilities
- 3. Evolving Multistakeholder Model

KEY PERFORMANCE INDICATORS (METRICS)

- # of participants in the policy development and governance processes by type, status and location
- Quality-of-service index (for example, "active" participants in policy development calls and meetings; # of publication subscribers/readers in "print" and on web; # of public comments submitted in ICANN Public Forums; Twitter Subscribers & Tweets; and so on)

DEPENDENCIES

- 1. Making available IT/Online Community Services a part of ensuring that our global stakeholders can access improved tools
- 2. Dedicated communications strategies and services are required to ensure successful outcomes
- 3. The legal team may be needed to advise in the policy and decision making process.
- 4. Final plans to transition stewardship of the IANA functions and the outcomes of work to enhance ICANN's accountability may impact the Multistakeholder Model

Ī	FY16	Planned	Intended Status at the end of FY16				
		1. Complete a comprehensive	1. 2, and 3, In FY16, the staff is updating an initial inventory of resources				
		inventory of all resources and	and capabilities available to the community. This inventory helps both				
		capabilities that ICANN provides to	the community and staff to assess the delivery of those capabilities and				

		the current stakeholder		to analyze and evaluate how those resources are balanced. A		
		communities.		Community Engagement and Policy staff team is working to		
	2.	Complete a comprehensive		comprehensively align policy development activities of support and		
		assessment of delivery of all		engagement matters.		
		resources and capabilities that are	4.	The staff continues to collaborate with community leaders in the non-		
		provided to the stakeholders.		contracted house of the GNSO to offer tailored secretariat support		
	3.	Analyze, evaluate and plan for how		services to those groups. More experience is needed to confirm the		
		to balance resource abilities and		value of a permanent resource, but assessments so far confirm the		
		capabilities among stakeholders.		value of this support to community groups.		
	4.	Evolve Generic Names Supporting	5.	Implementation of the ATRT2 Recommendation 7 started in January		
		Organization (GNSO) Secretariat		2105. In December 2015, staff published a report assessing the value of		
		Pilot program into permanent		the implementation effort. It concluded that the process and		
		support status.		operational enhancements to the public comment forum infrastructure		
	5.	Assess implementation of		provided substantial value and should be continued. The report is on		
		Accountability and Transparency		the <u>Community Wiki</u> .		
		Review Team 2 (ATRT2)				
		Recommendation 7, in preparation				
		for ATRT3				
FY17	1.	Complete assessment of language services capabilities for proficiency, accuracy consistency and reliability				
	2.	Review ICANN's Language Services Police	Conduct final Supporting Organization and Advisory Committee special request process			
	3.					
	4.	Assess effectiveness and value of teleco				
	5.	•	unta	ability provisions resulting from final plans to transition stewardship of		
F\/10	1	the IANA functions	- C -	lativam, af all manayonan and annahiliki sa khak ann musyi dad ka kha		
FY18	1.	Complete a comprehensive assessment of delivery of all resources and capabilities that are provided to the				
	2	stakeholders (every two years)	مداء	ce resource abilities and capabilities among stakeholders (every two		
	۷.	years)	alali	ce resource abilities and capabilities among stakeholders levery two		
	2	•	tov	vard wide use of improved tools and mechanisms for global		
	٥.			·		
		participation and representation, including the use of remote participation to engage stakeholders from emerging regions				
	4.	•	ovements resulting from ICANN Reviews as part of continuous accountability enhancement work			
FY19	1.			ANN Reviews as part of continuous accountability enhancement work.		
FY20	1.			and mechanisms for global participation and representation to		
				participation to engage stakeholders from emerging regions		
	2.			ANN Reviews as part of continuous accountability enhancement work		
		<u>-</u>		· · · · · · · · · · · · · · · · · · ·		

Strategic Objective 2 – Support a healthy, stable and resilient unique identifier ecosystem

Strategic Goal 2.1 Foster and coordinate a healthy, secure, stable, and resilient identifier ecosystem

PORTFOLIOS

- 1. IANA Department Operations
- 2. IANA System Enhancements
- 3. Advice Registry Management
- 4. Global Domains Division (GDD) Operations
- 5. Global Customer Support
- 6. Product Management
- 7. Implementation of IANA Functions Stewardship Transition & Enhancing ICANN Accountability

KEY PERFORMANCE INDICATORS (METRICS)

• % of Service Level Targets met across multiple departments including but not limited to IANA, GDD Operations, and Global Customer Support departments.

DEPENDENCIES

1. IT department support

FY16	Planned	Intended Status at the end of FY16			
	1. Develop and achieve community	1. Adopted Key Performance Indicators for IANA functions (names, numbers,			
	approval of all domain name	and protocol parameters) after public consultation in 2013 and post			
	system (DNS)/Unique identifiers	monthly reports on measurements for each of the KPIs. Development is			
	health metrics.				

Develop and achieve community underway to collect measurements defined by CWG for Service Level approval of the stability and Expectations in processing root zone and root zone data changes. resiliency exercises specified. Moved to Goal 2.2 3. Develop and achieve community 3. Moved to Goal 2.3 approval of the ICANN legitimacy 4. Moved to Goal 2.2 survey designed. 5. Moved to goal 2.2 4. Collaborate with community to reduce gap of IPv6 and DNSSEC In FY16, we deployed a Global Customer Support team to provide 24x5 coverage for inquiries from contracted parties, registrants and the community deployment by 5% year over year (Year over Year). at large. Both the Global Support and GDD Operations teams delivered service 5. Develop and achieve community according to published service level targets. Service delivery against those approval of the Identifier targets was published on a monthly basis. registration data access/update system requirements specified FY17 1. Deliver services to the ICANN Community according to service level targets 2. Monitor and manage service delivery against targets, identify opportunities for improvement and efficiency 3. Implement process improvements for increased operational efficiency and customer satisfaction 4. Implement system enhancements for increased operational efficiency and effectiveness FY18 | 1. All DNS/Unique identifiers health metrics v1 results reviewed and improvements to metrics and functions are recommended 2. Stability and resiliency exercises repeated, gap analysis performed, and necessary improvements made 3. ICANN legitimacy survey repeated, gap analysis performed, and necessary improvements made 4. Collaborate with community to reduce gap of IPv6 and DNSSEC deployment by 5% year over year 5. Identifier registration data access/update system requirements revised and approved by the community 1. All DNS/Unique identifiers health metrics v2 implemented and baselines posted FY19 2. Stability and resiliency exercises repeated, gap analysis performed, and necessary improvements made 3. ICANN legitimacy survey repeated, gap analysis performed, and necessary improvements made 4. 4 Collaborate with community to reduce gap of IPv6 and DNSSEC deployment by 5% year over year 5. 5. Revised identifier registration data access/update system implemented and beta tested by the community 1. All DNS/Unique identifiers health functions recommendations implemented and v2 metrics are reviewed for FY20 progress 2. Stability and resiliency exercises repeated, gap analysis performed, and necessary improvements made 3. ICANN legitimacy survey repeated, gap analysis performed, and necessary improvements made 4. Collaborate with community to reduce gap of IPv6 and DNSSEC deployment by 5% year over year. 5. Revised identifier registration data access/update system put into production

Strategic Objective 2 – Support a healthy, stable and resilient unique identifier ecosystem

Strategic Goal 2.2 Proactively plan for changes in the use of unique identifiers, and develop technology roadmaps to help guide ICANN activities

PORTFOLIOS

- 1. WHOIS Core Function/Service & Improvements
- 2. Identifier Evolution
- 3. Technical Experts Group
- 4. Security, Stability, and Resiliency of Internet Identifiers

KEY PERFORMANCE INDICATORS (METRICS)

names to Internet users

regionally and globally base lined

 Identifier Technologies Health Index will measure ICANN's contribution to health of identifiers in both the ICANN and broader Internet communities

PHASING

FY16 | Planned

	1.	Department fully staffed.	1.	Office of the Chief Tec
	2.	Draft technology roadmap		administrative staff hi
		developed.	2.	Roadmap for evolutio
	3.	Relationships with		drafted based on requ
		protocol/technology		roadmap has begun w
		development organizations		and removal of the NT
		enhanced.		roadmap initiated.
	4.	Ratio of registered domain	3.	Relationship with IETI
		names to active IP addresses		organizations enhanc
		base lined.		staff to teach joint ses
	5.	Ratio of registered domain		(fellows) to IETF. Rela

Intended Status at the end of FY16

- 1. Office of the Chief Technology Officer department researchers and administrative staff hired, although more staff needed.
- Roadmap for evolution for Root Zone Management System has been drafted based on requirements from the <u>CWG</u>. Implementation of the roadmap has begun with milestones set for delivery of <u>SLE</u> measurements and removal of the NTIA authorization module. Project to draft technology roadmap initiated.
- Relationship with <u>IETF</u>, <u>DNS-OARC</u>, and other technology development organizations enhanced by increased participation. <u>ISOC</u> invited ICANN staff to teach joint sessions on ICANN-related topics to policy attendees (fellows) to IETF. Relationships with <u>RIRs</u> still being developed.
- 4. Ratios being established.
- 5. Ratios being established.

FY17	1.	Additional technology roadmaps approved by community				
	2.	five identifier technology-related white papers are published				
	3.	Demonstrate growth in ratios in developing regions				
FY18	1.	Implementation of year one of technology roadmaps done				
	2.	At least two more identifier technology-related white papers are published				
	3.	Demonstrate growth in ratios in developing regions				
FY19	1.	Implementation of year two of technology roadmaps done				
	2.	Additional identifier technology-related white papers are published				
	3. Demonstrate growth in ratios in developing regions					
FY20	1.	Review of technology roadmaps and recommendations received				
	2. Implementation of year three of technology roadmap done					
	3.	Additional identifier technology-related white papers are published				
	4.	Demonstrate growth in ratios in developing region				

Strategic Objective 2 – Support a healthy, stable and resilient unique identifier ecosystem

Strategic Goal 2.3 Support the evolution of the domain name marketplace to be robust, stable and trusted

PORTFOLIOS

- 1. WHOIS Coordination & Implementation
- 2. GDD Registrant Engagement & Support
- 3. GDD Technical Services
- 4. Internationalized Domain Names
- 5. New gTLD Program
- 6. Outreach and Relationship Management with Existing and new Registry, Registrar Community
- 7. Domain Name Services
- 8. Next gTLD Round Planning
- 9. Universal Acceptance
- 10. Registry Services
- 11. Registrar Services

KEY PERFORMANCE INDICATORS (METRICS)

• Domain Name Marketplace Health Index.

DEPENDENCIES

1. IT resources availability and prioritization

FY16 Planned		Intended Status at the end of FY16				
	 Multistakeholder satisfaction 	1. Development of customer satisfaction on track for completion by end of				
	survey baseline completed.	FY16. Baseline to include results from Global Support and IANA ratings.				

	2. Baseline of Domain Name industry	2. Development of Domain Name Marketplace Health Index on target.			
	segments defined	Baseline to be completed by end of FY16			
FY17	/17 In FY17, we will continue to support the development of a robust, stable and trusted domain marketplace by:				
	1. Ongoing development and monitoring of	of the Domain Name Marketplace Health Index			
	2. Improve customer satisfaction by reduc	ing survey gap by at least 10% year over year			
	3. Show stable healthy year over year grow	vth in the domain name industry			
	4. Finish the current round of the New gTL	D Program and a committed plan toward the start of a subsequent round			
	year over year				
	5. Conclude policy work on WHOIS improv	ements and the Next Generation Registry Directory Services			
	6. Develop implementation plans for new \	WHOIS policies or Next Generation Registration Directory Services as			
	appropriate				
FY18	1. Ongoing development and monitoring of the Domain Name Marketplace Health Index				
	2. Improve customer satisfaction by reducing survey gap by at least 10% year over year				
	3. Show stable healthy year over year growth in the domain name industry				
FY19	1. Ongoing development and monitoring of	f the Domain Name Marketplace Health Index.			
	2. Improve customer satisfaction by reducing	ng survey gap by at least 10% year over year			
	3. Show stable healthy year over year growth in the domain name industry				
FY20	1. Ongoing development and monitoring of	f the Domain Name Marketplace Health Index			
	2. Improve customer satisfaction by reduci	ng survey gap by at least 10% year over year			
	3. Show stable healthy year over year grow	vth in the domain name industry			

Strategic Objective 3 – Advance organizational, technological and operational excellence

Strategic Goal 3.1 Ensure ICANN's long-term financial accountability, stability and sustainability

PORTFOLIOS

- 1. Strategic and Operating Planning
- 2. Organizational Excellence and Intelligence
- 3. Finance and Procurement
- 4. Enterprise Risk Management
- 5. Support Operations

KEY PERFORMANCE INDICATORS (METRICS)

- Financial accountability, stability & sustainability indices (composite index of ratios and metrics) including but not limited to:
 - o Actual to budget Reserve Fund balance & utilization, and financial performance metrics
 - o Internal control performance indicators
 - o % project completion indices (with emphasis on major projects)
 - o % comparisons of actual to target succession plan readiness
 - o % comparisons of actual to target enterprise risk management roadmap achievements
- On-time delivery index of the ICANN Planning process (includes: ICANN Five-Year Strategic Plan for FY16-FY20, Five-Year Operating Plan, Fiscal-Year Operating Plan & Budget, achievements and progress reporting)

DEPENDENCIES

- 1. IT system implementation roadmap enabling efficiency & advancement in analytics, metric tracking/reporting/review, process improvement implementation, and mitigation assessment & implementation
- 2. Community bandwidth and focus to provide direction and feedback

FY16	Planned	Intended Status at the end of FY16
F.1.10	 Refine the FY15 model – financial framework, roadmap, targets and metrics - with target to achieve within three years the foundation for Key Success Factors (KSFs) (outcome) supported by adequate system advancement in place. Align with budget availability and IT system implementation roadmap. Review and obtain approval by Board, staff and stakeholders 	 Developed roadmap to complete Five-Year Operating Plan update and FY17 Operating Plan & Budget Launched and to complete FY16 total organization continuous improvement internal assessment based on EFQM organization excellence framework, and identify gaps and develop improvement roadmap Launched Dashboard reporting beta, progressed to Version 1 and continue on advancements on metrics, contents and systems Continue to conduct and refine quarterly stakeholders calls increasing accountability and transparency Completed FY15 financial reporting and annual audit with no deficiencies noted Concluded enterprise risk management maturity assessment and working on deriving maturity targets to refine risk management discipline. Selected ERP system and begin to launch
FY17	Achieve financial roadmap targets	implementation
FY1/	 Achieve financial roadmap targets Review operational processes and implement improvemer Modify roadmap as needed 	nts
FY18	 Achieve the foundation for Key Success Factors (outcome) Continue to improve and achieve elevated target performa Modify roadmap as needed 	
FY19	 Continue to improve and achieve elevated target performa Modify roadmap as needed Initiate strategic planning process 	nce levels as per roadmap
FY20	 Complete roadmap as planned Reassess and plan for future years Conclude strategic planning process and develop Five-Year 	r Operating Plan

Strategic Objective 3 – Advance organizational, technological and operational excellence

Strategic Goal 3.2 Ensure structured coordination of ICANN's technical resources

PORTFOLIOS

- 1. Cybersecurity Hardening and Control
- 2. IT Infrastructure and Service Scaling
- 3. Root Systems Operations

KEY PERFORMANCE INDICATORS (METRICS)

 % of global IT infrastructure uptime (scaling from 99.9% in FY 2016 to 99.999 % in 2020 for top tier services)

FY16	Planned		Int	ended Status at the end of FY16	
	1. Develo	o and socialize a suite of uptime metrics for	1.	Metrics for all areas of IT have been developed and	
	IT Servi	ces.		socialized internally	
	2. Define,	divide and socialize IT services into a three-	2.	All IT services were classified and this has been	
	tier clas	ssification.		socialized	
	3. Define,	socialize and adopt a baseline Lean Process	3.	The process capabilities were documented and	
	Capabi	lity metric for IANA functions.		reviewed	
	4. Measur	e and record a baseline for the IANA	4.	A baseline for availability was established	
	functio	ns.	5.	A project delivery metric has been developed and	
	5. Define,	develop and socialize a metric for on-time,		socialized. This is published monthly internally	
	on-bud	get IT projects delivery.			
FY17	1. Measur	e and record a baseline for IT Services uptime b	y tie	r	
	2. Reflecti	Reflective of Post-Transition IANA, measure and record a new baseline of capabilities and costs for IANA functions			
	year ov	er year			
	3. Report	on metric for on-time, on-budget IT projects del	liver	у	

FY18	1.	Drive IT Services uptime for Tier 1 towards 99.99% availability
1110		· ·
	2.	Measure and compare metric for the IANA functions against baseline for year over year improvement
	3.	Report on metric for on-time, on-budget IT projects delivery, driving to improvement year over year on performance
FY19	1.	Drive IT Services uptime for Tier 1 to 99.999% availability
	2.	Drive uptime for Tier 2 towards 99.99% availability
	3.	Measure and compare metric for the IANA functions against baseline for year over year improvement
	4.	Report on metric for on-time, on-budget IT projects delivery, driving to improvement year over year on performance
FY20	1.	Maintain IT Services uptime for Tier 1 to 99.999% availability
	2.	Maintain uptime for Tier 2 to 99.99% availability or better
	3.	Drive uptime for Tier 3 towards 99.9% availability or better
	4.	Measure and compare metric for the IANA functions against baseline for year over year improvement
	5.	Report on metric for on-time, on-budget IT project delivery, driving to improvement year over year on performance

Strategic Objective 3 – Advance organizational, technological and operational excellence

Strategic Goal 3.3 Develop a globally diverse culture of knowledge and expertise available to ICANN's Board, staff and stakeholders

PORTFOLIOS

- 1. Talent Management
- 2. ICANN Technical University

KEY PERFORMANCE INDICATORS (METRICS)

- % of achievement in comparison to best practice benchmark metrics of global diverse culture, and knowledge levels of Board, staff and stakeholders
- % of completion actual to target implementation milestones of global development programs to advance the knowledge and expertise of staff, Board and stakeholders

DEPENDENCIES

- IT system implementation roadmap enabling efficiency & advancement in analytics, metric tracking/reporting/review, process improvement implementation, and mitigation assessment & implementation
- 2. Community bandwidth and focus to provide direction and feedback

PHASING

FY16 Planned 1. Build on the FY15 achievements related to this goal KSFs (outcome). 2. Complete first internal European Foundation for Quality Management (EFQM) radar evaluation & assessment of key areas of evaluation, elevating quality of management. Intended Status at the end of FY16 1. Board Operations continues to improve the Board's training program and is on track with plan and Chairman's direction 2. On target with staff talent management roadmap implementation. This includes the revamp of the new hire orientation program, continuous improvement of staff communication, elevating quality of management

	3.	focus, identify gaps and developed mitigation/ improvement roadmap. Identify benchmark organizations and derive key benchmarking metrics	3.	development and training, and the development of succession plan Developed and implementing stakeholder internship program, programs to increase stakeholder participation and collaboration, and educational programs and academic outreach to the community	
FY17	1.	Develop and perform regular reporting of performance metrics against key benchmark metrics.			
	2.	entify gaps and implement mitigation			
FY18	1.	Identify gaps and continue to improve			
	2.	Advance on applying systems to refine measurements			
	3.	Collaborate with stakeholders on progress evaluation and improvements			
FY19	1.	Continue evaluation against best practice and advance			
FY20	1.	Continue evaluation against best practice and advance			

Strategic Objective 4 – Promote ICANN's role and multistakeholder approach

Strategic Goal 4.1 Encourage engagement with the existing Internet governance ecosystem at national, regional and global levels

PORTFOLIOS

1. Coordination of ICANN Participation in Internet Governance (IG)

KEY PERFORMANCE INDICATORS (METRICS)

- This is a compound index measuring the # of touch points between ICANN and national governments, regional governmental entities, and Intergovernmental organizations, and international organizations.
- Measurement of quarterly engagement comparing to previous fiscal year quarterly engagement to show trend data

DEPENDENCIES

- 1. Successful NTIA IANA functions Stewardship Transition
- 2. Revision of MoUs to more clearly recognize ICANN's role

FY16	Planned	Intended Status at the end of FY16
	 Increase % participation rates from documented baseline established in FY15. Increase # of demonstration projects in the regions reflecting collaboration with 	 WSIS outcome and participation were successfully concluded which led to continued follow-up in <u>CSTD</u>, <u>ITU</u> and other forums Active participation at IGFs at the global regional and national levels
	organizations active in the IG ecosystem	 3. Continued support for the multistakeholder model in global IG forums 4. Active engagement to support a positive outcome in the OECD Ministerial meeting

		 5. Increased total participation rates for FY16 compared to the baseline established in FY15. In addition participation data was collated to compare FY activity by quarters to show trends 6. Joint projects were added as key regional metrics 	
FY17	1.	Continuation of FY16 activities to increase % participation rates documented as baseline established in FY16	
	2.	Continuation of FY16 activities to support the development of global acceptance by stakeholders of the IANA	
		Stewardship Transition	
FY18	1.	Third year review of strategy and mapping exercises	
	2.	Evolution of global and regional work plans to reflect outcome of review	
FY19	1.	Increase from baseline participation rates documented as baseline established in FY18	
FY20	1.	Strong fully structured working relationships with organizations and entities active in the IG following a successful	
		IANA Stewardship Transition	

Strategic Objective 4 – Promote ICANN's role and multistakeholder approach

Strategic Goal 4.2 Clarify the role of governments in ICANN and work with them to strengthen their commitment to supporting the global Internet ecosystem

PORTFOLIOS

- 1. Support GAC Engagement
- 2. Engagement with Governments and Intergovernmental Organizations

KEY PERFORMANCE INDICATORS (METRICS)

 Increase # of GAC members (level of actual active participation and level of representation at ICANN meetings)

FY16	Planned	Intended Status at the end of FY16		
	 Updated Government Engagement Strategy is reflected in the work plan for each region. 	Effective regional webinars were held increasing regional awareness and participation		
	 Baseline determination completed to map existing entities within the Internet governance (IG) ecosystem and their posture toward ICANN and the multistakeholder model 	 participation Active engagement to work toward successful ICANN 55 High-Level Government Meeting and African Ministerial meeting Active engagement to work toward GAC support for the IANA Stewardship Transition process Effective participation in GAC and ICANN 		
		work		
FY17	1. Increase the # of governmental entities actively participating in I	CANN		
FY18	1. Third year review of strategy			

	2.	Revise global and regional work plans to reflect outcome of strategy review	
FY19	1.	Increase # of governmental entities actively participating in ICANN	
FY20	1.	Enhanced relationships with governments that encourage them to support the adoption of the multistakeholder IG	
		approaches on national, regional and global levels	

Strategic Objective 4 – Promote ICANN's role and multistakeholder approach

Strategic Goal 4.3 Participate in the evolution of a global, trusted, inclusive multistakeholder Internet governance ecosystem that addresses Internet issues

PORTFOLIOS

1. Support Internet Governance (IG) Ecosystem Advancement

KEY PERFORMANCE INDICATORS (METRICS)

• Quarterly trend data showing cumulative participation in IG Ecosystem Evolution

FY16	Planned	Intended Status at the end of FY16		
	 Increase in # of cooperation agreements with respective Internet organizations and regional and national multistakeholder IG approaches over baseline established in FY 2015. Increase # national IG multistakeholder approaches over baseline established in 2015 	 Worked to develop and finalize cooperation agreements with Intergovernmental Organizations/International Organizations (such as <u>GSMA</u>, <u>CTO</u>, <u>OSCE</u> and others) Increased participation of governments and IGOs in ICANN work Promoted multistakeholder model for IG at national and regional levels 		
FY17	be highlighted in outreach work for further adoption	Identification of potential best practices among national and regional multistakeholder IG approaches. These are to be highlighted in outreach work for further adoption of multistakeholder model IG governance mechanisms Establish a baseline measurement of projects and work reflecting collaboration with respective Internet		
FY18	Year three review of the goals and delivery strategy for those goals Evolution and improvement of global engagement work plan based on completed review Continuation of FY17 projects and work to reflect collaboration with respective Internet organizations			
FY19	Revise global strategy and goals reflected in regional strategies and work plans Increase in # of projects and work reflecting collaboration with respective Internet organizations over baseline established in FY18			

FY20	1.	ICANN involvement, consistent with its mission and within its mandate, in a full implementation of a distributed
		trusted fully inclusive multistakeholder IG ecosystem

Perception that technical and non-technical IG issues are successfully addressed using multistakeholder model

Strategic Objective 4 – Promote ICANN's role and multistakeholder approach

Strategic Goal 4.4 Promote role clarity and establish mechanisms to increase trust within the ecosystem rooted in the public interest

PORTFOLIOS

- 1. Contractual Compliance Functions
- 2. Contractual Compliance Initiatives and Improvements
- 3. Contractual Compliance and Safeguards
- 4. Strategic Initiatives

KEY PERFORMANCE INDICATORS (METRICS)

- Develop a framework that generates institutional confidence in ICANN and builds trust over time
 - Assemble and refine Accountability-related KPIs as a means of measuring ICANN's accountability
 - o Implement means of measuring long-range progress

DEPENDENCIES

- 1. External: ICANN Community, ability to reach consensus, changing laws and regulations
- 2. Internal: Policy, GSE, Communications and Legal (in the context of the Board)
- 3. Touch points with Board, staff and stakeholders

FY16	Planned	Intended Status at the end of FY16
	1. Assess current practices and documentation.	FY16 is on target –
	2. Assemble and refine Accountability-related KPIs, in line with	1. On-going effort for continuous
	Accountability Framework proposed by One World Trust in response to	improvement
	recommendations of Accountability and Transparency Review Teams to	2. This work moved to 5.2 mid-year
	implement a means of measuring ICANN's accountability.	and is reported there

	3.	, , , , , , , , , , , , , , , , , , , ,	3.	This work moved to 2.1 mid-year
	4.	Propose measurements and benchmarks		and is reported there
			4.	Measurement metrics for
				contractual compliance service
				level targets are included in the
		ICANN Beta KPI Dashboard		
FY17	1.	Implement agreed-upon plan and practices		
	2.	Implement ongoing measurement, benchmarking and reporting of accuracy rates		
FY18	1.	Implement agreed-upon plan and practices.		
	2.	Implement ongoing measurement, benchmarking and reporting		
FY19	1.	Implement agreed-upon plan and practices.		
	2.	Implement ongoing measurement, benchmarking and reporting		
FY20	1.	Assess and adjust plan and practices as needed		

Strategic Objective 5 – Develop and implement a global public interest framework bounded by ICANN's mission

Strategic Goal 5.1 Act as a steward of the public interest

PORTFOLIOS

- 1. Legal Advisory Function
- 2. Public Interest Decision Making
- 3. Legal Internal Support
- 4. Support ICANN Board

KEY PERFORMANCE INDICATORS (METRICS)

 # of ICANN decisions and advice (Board, staff and stakeholders) that are rationalized based on common consensus-based definition(s) and understandings of public interest within ICANN's remit

DEPENDENCIES

1. Community, Board and staff involvement in the dialogue regarding the public interest understandings, definitions and framework to hold as an ICANN standard

FY16	Pla	anned	Intended Status at the end of FY16		
	1.	Create Framework for ICANN Supporting	1. A High Interest Session on this topic was held at ICANN55		
		Organizations and Advisory Committee to	where discussions took place on next steps and planning.		
		assist them in assessing how their actions are	Detailed progress on this collaborative dialogue- along with		
		aligned to the public interest	details on developments to date are on the Community Wiki		
FY17	1.	Measure and baseline the % of actions by ICANN in decision making and how rationales are including the public			
		interest assessments as part of decision making	erest assessments as part of decision making		
FY18	1.	Increase from the baseline the % actions by ICANN in decision making and how rationales are including the public			
		interest assessments as part of decision making			

FY19	1.	Continue to increase on the % actions by ICANN in decision making and how rationales are including the public	
		interest assessments as part of decision making	
FY20	1.	Reach goal of all material actions including a consideration of decision making and how rationales are including the	
		public interest assessments as part of decision making	

Strategic Objective 5 – Develop and implement a global public interest framework bounded by ICANN's mission

Strategic Goal 5.2 Promote ethics, transparency and accountability across the ICANN community

PORTFOLIOS

- 1. Affirmation of Commitments (AoC) Reviews
- 2. Organizational Reviews
- 3. Conflicts of Interest and Organizational Ethics
- 4. IANA Functions Stewardship Transition & Enhancing ICANN Accountability
- 5. Accountability and Transparency Mechanisms

KEY PERFORMANCE INDICATORS (METRICS)

- Public interest framework index (for example, ICANN's Documentary Information Disclosure Policy and correspondence posted on time, compliance with the conflict of interest policy and compliance with the Board Code of Conduct)
- Develop a framework for increasing trust in ICANN's fulfilment of its commitments through efficient and effective Reviews:
 - o Broad and diverse participation in ICANN Reviews
 - Community engagement in using ICANN Reviews to drive continuous improvement in accountability, transparency and organizational effectiveness (such as community participation in public comments pertaining to Reviews and other forms of engagement)
- Transmission of all Board approved proposals from the ICG and CCWG-Accountability to NTIA
- Completion of all community proposals that meet NTIA criteria for the IANA transfer for Chartering Organization approval

DEPENDENCIES

1. Stakeholder Community, Board and staff agreement on a clear, actionable Accountability and Ethical Framework

- 2. Final plans to transition stewardship of the IANA functions and the outcomes of work to enhance ICANN's accountability
- 3. Community participation in conducting Reviews

FY16	Planned	Intended Status at the end of FY16		
	 Create and publish revised 	1. Work supporting the IANA Stewardship Transition continued with		
	Accountability and Ethical Framework	the IANA Stewardship Transition Coordination Group finalizing its		
	and develop baseline metrics to	proposal on schedule and the <u>CCWG-Accountability</u> sought		
	measure to demonstrate impact on	consensus from its six Chartering Organizations with delivery of final		
	organization	proposal in February 2016		
		2. <u>ATRT2 implementation</u> is proceeding on-schedule with quarterly		
		updates published		
		3. The <u>Competition</u> , <u>Consumer Trust and Consumer Choice Review</u>		
		started on schedule.		
		4. Community feedback has been respected and the Second Security,		
		Stability and Resiliency of the DNS Review and the Second WHOIS		
		Policy Review have been delayed		
		5. The independent examiner report on the review of the Generic		
		Names Supporting Organization was published and the review of		
		the At-Large Organization is scheduled		
		6. The reviews process has been enhanced based on best practices		
		and improved reviews web pages have been published		
FY17		loped in FY16 and show increase in acceptance and impact of		
	Accountability and Ethical Framework			
	-	enhancements. Measure and baseline the % of actions by ICANN in		
		cluding the public interest assessments as part of decision making		
		tion, Consumer Choice and Trust in new gTLDs		
	4. Launch and conduct the second AoC Revie			
	5. Launch and conduct the second AoC Revie			
F\/10		Review on Accountability and Transparency		
FY18	Meet increased metrics developed in FY16- Ethical Framework	FY17 and show increase in acceptance and impact of Accountability and		
		anh an agranta		
	2. Continue to review for improvements and	Continue to review for improvements and enhancements		

	3.	Implementation of the recommendations from the first AoC Review on Competition, Consumer Choice and Trust in
		new gTLDs
	4.	Conclude the second AoC Review on Security, Stability and Resiliency and plan implementation
	5.	Conclude the second AoC Review on WHOIS and plan implementation
	6.	Conduct the third AoC Review on Accountability and Transparency
FY19	1.	Meet increased metrics developed in FY16-FY18 and show increase in acceptance and impact of Accountability and
		Ethical Framework
	2.	Continue to review for improvements and enhancements
	3.	Implement recommendations from the second AoC Review on Security, Stability and Resiliency in New gTLDs
	4.	Implement recommendations from the second AoC Review on WHOIS
	5.	Plan implementation of the recommendations from the third AoC Review on Accountability and Transparency
FY20	1.	Reach five-year goals in acceptance and impact on organization set out in the Accountability and Ethical
		Framework.
	2.	Continue to review for improvements and enhancements.
	3.	Continue to review for improvements and enhancements.
	4.	Plan for second AoC Review on Competition, Consumer Choice and Trust in New gTLDs
	5.	Complete implementation of the recommendations from the second AoC Review on Security, Stability and
		Resiliency and plan for third Review
	6.	Complete implementation of the recommendations from the second AoC Review on WHOIS and plan for third
		Review
	7.	Implement the recommendations from the third AoC Review on Accountability and Transparency

Strategic Objective 5 – Develop and implement a global public interest framework bounded by ICANN's mission

Strategic Goal 5.3 Empower current and new stakeholders to fully participate in ICANN activities

PORTFOLIOS

- 1. Development and Public Responsibility Tools
- 2. Development and Public Responsibility Programs
- 3. Development and Public Responsibility Collaborations
- 4. Development and Public Responsibility New Program Development

KEY PERFORMANCE INDICATORS (METRICS)

 Level of stakeholder participation for development and public responsibility programs, tools, and collaborations

DEPENDENCIES

- 1. Clear understanding of the definition in relation to ICANN's mandate and mission
- 2. Engagement and support both with and for other ICANN internal departments
- 3. SO/AC buy-in and support for approach
- 4. Working relationships with Governments in developing and underdeveloped regions as key points of access.

FY16	Planned	Intended Status at the end of FY16		
	1. Establish engagement baseline for	1. Development and Public Responsibility Department efforts to		
	under-represented countries and	address current critical multistakeholder gaps can be tracked		
	communities and other	through the ICANN Beta Dashboard. Additional work is underway to		
	underrepresented groups and address	increase understanding of current gaps and underrepresented		
	critical engagement gaps			

		groups, along with potential remedies in the form of programs, tools, or collaborative efforts in the greater ecosystem.		
FY17	1.	Increase access, knowledge, and capability of priority groups through a fully operational Development and Public		
		lesponsibility Department		
FY18	1.	Continue improvement of increased access, knowledge, and capability of target audiences and consolidation of		
		regional strategies		
FY19	1.	Continue improvement of increased access, knowledge, and capability of target audiences		
FY20	1.	Assess efforts and impact on target audiences and plan for evolution of operations to continue to address evolving		
		community needs		

Five-Year Financial Model

Introduction

The financial model provides a long-term perspective on ICANN's high-level revenue and expenses trends. It is a forward looking perspective based on assumptions.

The benefit of building such a model is to raise strategic questions, suggest possible trends, and to provide a tool for management to plan organizational activities. As events and activities unfold, adjustments may become necessary and will naturally impact the five-year financial model.

The financial model is not:

- the result of a detailed budget-like exercise
- a public position statement
- fixed for a long time

1. Approach to Five-Year Financial Model



2. Principles

The five-year financial model should:

- a) Reflect a conservative approach.
- b) Assume that incoming funds should equal or exceed outgoing funds.
- c) Assume that the level of outgoing funds reflects the costs of the resources required to achieve the Strategic and Operating Plans.
- d) Include an assumption on maintaining the appropriate level of cash reserve.
- e) Be developed and communicated with clear assumptions.
- f) Provide the sensitivity of fluctuations (for example, scenarios).
- g) Define aggregates (envelopes), not itemized components.

3. Assumptions

a. Revenue Assumptions:

- Market and historical trends impacting the evolution of registration volumes, separately for historical top-level domains.
- (previous to the current round) and for new TLDs.
- For new TLDs, registration volumes exceeding the billing threshold for the registry transaction-based fees.
- Number of active TLDs (delegated in the root), including resulting from a subsequent generic TLD (gTLD) application round.
- Fee per unit.
- Contributions received from country code TLD (ccTLD) operators and Regional Internet Registries.
- Sponsorship contribution received.
- Revenues for the New gTLD Program: driven by the duration, the annual amount of application expenses, and the level of application refunds.

b. Expenses Assumptions:

- Year-on-year variation of operating and capital expenses.
- Non-cash expenses (for example, depreciation of fixed assets).
- Special/large, multi-year projects and related expenses (for example, USG IANA Stewardship Transition, infrastructure expansion/improvements).
- Expenses for the New gTLD Program divided between evaluation costs, historical development costs repayment, and hard-to-predict costs (including risks). Evaluation costs to be split into direct costs by phase (initial evaluation, extended evaluation, other phases), and overhead (new gTLD team costs, administration costs, and costs allocation).

4. Contents of the financial model

The contents of the financial model is under development at the time of this update and will shared later.

- a. Financial statements
 - Statement of Operations ("P&L")
 - Statement of Cash flows
- b. Assumptions, including scenarios
- c. Risks and Opportunities

